

# KENTUCKY MEDICAID UNWINDING DEMOGRAPHIC REPORT

SEPTEMBER 2023

#### **INTRODUCTION**

During the COVID-19 Public Health Emergency (PHE) the Kentucky Department for Medicaid Services (DMS) made sure that all Medicaid beneficiaries kept their coverage and paused all annual renewals. But DMS has resumed annual renewals for Medicaid members. All Medicaid and KCHIP members are undergoing a renewal of their eligibility for coverage since Kentucky resumed annual renewals starting in April 2023 for Medicaid members with a renewal date of May 31, 2023. These renewals will be spread out over 12 months. Those who are determined to be eligible will continue to receive Medicaid coverage. Those who are determined to be ineligible for coverage will be removed from Medicaid and connected to alternative coverage options in the state.

This report dives deeper into the demographic breakdowns of Kentucky Medicaid renewals, pending, and terminated in September 2023.

#### **SNAPSHOT**

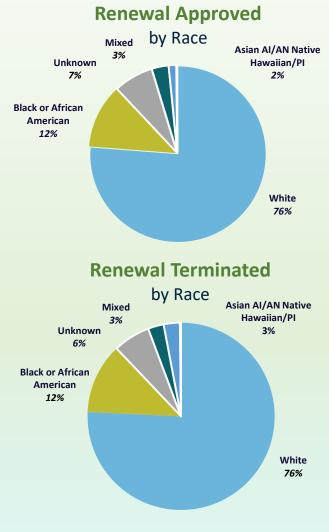
As of September 30, 2023, a total of 80,417 individuals who had their renewal due on September 30 were determined eligible for renewed coverage. For individuals that were procedurally terminated or pending for case processing and have either supplied requested information for eligibility termination or had their case processed, 1,294 renewals have been reinstated. To date, 15,586 individuals have been determined ineligible for renewed coverage and have been terminated.

Note: DMS is unable to track enrollment in coverage outside the state of Kentucky. For example, a significant number of individuals are estimated to have gained health coverage through an employer, meaning that individuals who do not come back to renew should not be assumed to be uninsured.

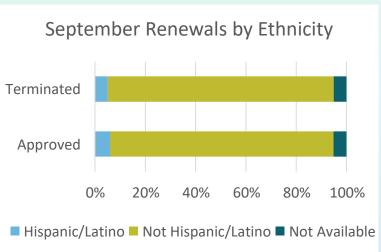
### RACE AND ETHNICITY DATA

Renewals for September 2023 are categorized by race and ethnicity below.

September 2023 Kentucky Renewals						
Race	Approved	Terminated				
White	61,298	12,469				
Black or African American	9,466	2,005				
Unknown	5,882	1,052				
Mixed	2,488	448				
Asian	1,123	459				
American Indian or Alaskan Native	79	17				
Native Hawaiian or Other Pacific Islander	81	18				
Total	80,417	16,468				



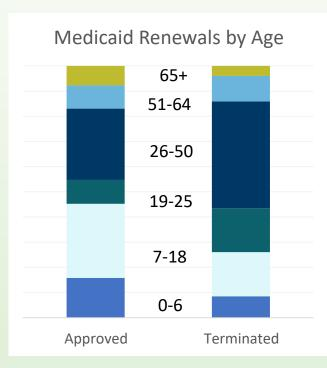
September 2023 Kentucky Renewals						
Ethnicity	Approved	Terminated				
Hispanic/ Latino	4,813	829				
Not Hispanic/ Latino	71,452	14,795				
Unknown	4,152	844				
Total	80,417	16,468				



## **AGE DATA**

Renewals for September 2023 are categorized by age below.

September 2023 Kentucky Renewals							
Age Group	Approved	Terminated					
0-6	12,727	1,405					
7-18	23,649	2,885					
19-25	7,604	2,867					
26-50	22,806	6,995					
51-64	7,437	1,659					
65+*	6,194	657					
Total	80,417	16,468					



Note – Of the 4,290 children terminated, 3,444 were transitions to QHP with APTC.

## **GENDER DATA**

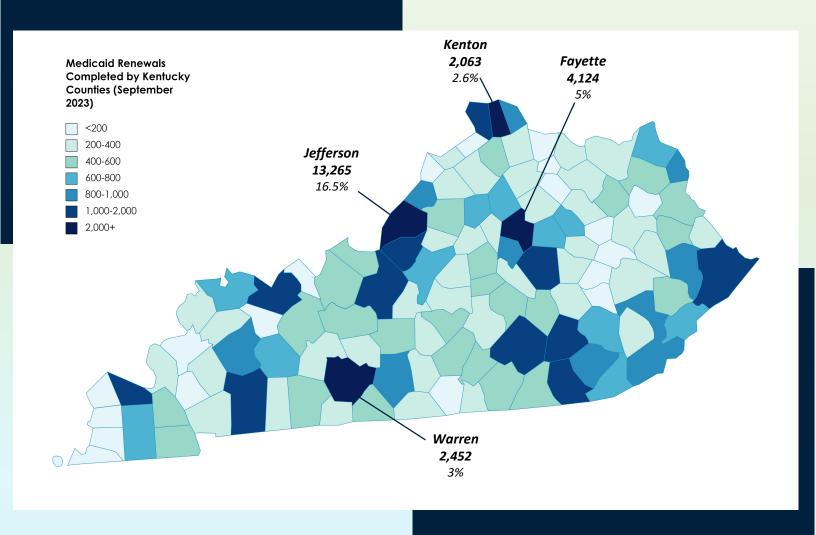
Renewals for September 2023 are categorized by gender below.



September 2023 Kentucky Renewals						
Gender Approved Terminat						
Female	43,469	9,643				
Male	36,948	6,825				
Total	80,417	16,468				

This map represents the number of Medicaid renewals approved in each Kentucky county in September 2023.

#### September Medicaid Approvals

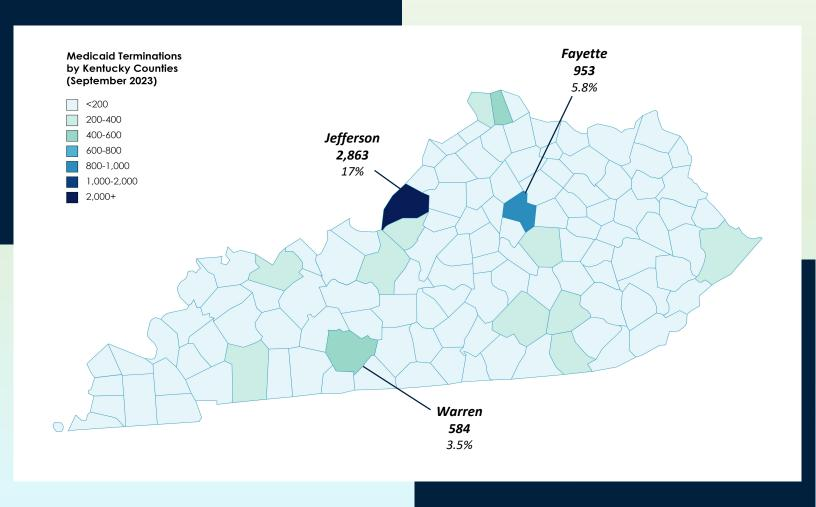


This table represents the number of Medicaid renewal approvals in each Kentucky county in September 2023.

September 2023 Kentucky Renewals									
County	Approved	County	Approved	County	Approved	County	Approved	County	Approved
ADAIR	545	CLARK	657	HARRISON	302	MADISON	1652	PERRY	811
ALLEN	442	CLAY	679	HART	463	MAGOFFIN	308	PIKE	1350
ANDERSON	346	CLINTON	279	HENDERSON	792	MARION	303	POWELL	303
BALLARD	91	CRITTENDEN	156	HENRY	299	MARSHALL	473	PULASKI	1507
BARREN	805	CUMBERLAND	165	HICKMAN	117	MARTIN	219	ROBERTSON	47
ВАТН	325	DAVIESS	1705	HOPKINS	801	MASON	384	ROCKCASTLE	442
BELL	709	EDMONSON	283	JACKSON	313	MCCRACKEN	1120	ROWAN	533
BOONE	1403	ELLIOTT	171	JEFFERSON	13265	MCCREARY	539	RUSSELL	407
BOURBON	345	ESTILL	347	JESSAMINE	935	MCLEAN	168	SCOTT	685
BOYD	835	FAYETTE	4124	JOHNSON	465	MEADE	423	SHELBY	549
BOYLE	434	FLEMING	376	KENTON	2063	MENIFEE	173	SIMPSON	347
BRACKEN	147	FLOYD	936	KNOTT	424	MERCER	454	SPENCER	209
BREATHITT	337	FRANKLIN	772	киох	952	METCALFE	329	TAYLOR	592
BRECKINRIDGE	435	FULTON	118	LARUE	258	MONROE	292	TODD	203
BULLITT	1046	GALLATIN	146	LAUREL	1517	MONTGOMERY	645	TRIGG	206
BUTLER	294	GARRARD	302	LAWRENCE	411	MORGAN	209	TRIMBLE	124
CALDWELL	204	GRANT	422	LEE	170	MUHLENBERG	610	UNION	225
CALLOWAY	523	GRAVES	784	LESLIE	280	NELSON	705	WARREN	2452
CAMPBELL	923	GRAYSON	580	LETCHER	631	NICHOLAS	181	WASHINGTON	282
CARLISLE	72	GREEN	294	LEWIS	348	ОНЮ	517	WAYNE	531
CARROLL	230	GREENUP	624	LINCOLN	584	OLDHAM	911	WEBSTER	240
CARTER	597	HANCOCK	124	LIVINGSTON	210	OWEN	218	WHITLEY	1101
CASEY	371	HARDIN	1699	LOGAN	531	OWSLEY	182	WOLFE	197
CHRISTIAN	1098	HARLAN	832	LYON	98	PENDLETON	264	WOODFORD	299

This map represents the number of Medicaid renewals terminated in each Kentucky county in September 2023.

#### September Medicaid Terminations



This table represents the number of Medicaid renewal terminations in each Kentucky county in September 2023.

		Septe	ember 2023	3 Kentucky	/ Renewal	Terminatio	ns		
County	Terminated	County	Terminated	County	Terminated	County	Terminated	County	Terminated
ADAIR	140	CLARK	158	HARRISON	80	MADISON	364	PERRY	124
ALLEN	97	CLAY	66	HART	77	MAGOFFIN	52	PIKE	206
ANDERSON	61	CLINTON	52	HENDERSON	147	MARION	75	POWELL	48
BALLARD	20	CRITTENDEN	31	HENRY	103	MARSHALL	113	PULASKI	324
BARREN	171	CUMBERLAND	36	HICKMAN	12	MARTIN	60	ROBERTSON	5
ВАТН	54	DAVIESS	389	HOPKINS	175	MASON	63	ROCKCASTLE	83
BELL	111	EDMONSON	68	JACKSON	52	MCCRACKEN	195	ROWAN	127
BOONE	384	ELLIOTT	21	JEFFERSON	2863	MCCREARY	63	RUSSELL	78
BOURBON	80	ESTILL	83	JESSAMINE	163	MCLEAN	42	SCOTT	153
BOYD	135	FAYETTE	953	JOHNSON	113	MEADE	98	SHELBY	193
BOYLE	104	FLEMING	67	KENTON	429	MENIFEE	22	SIMPSON	83
BRACKEN	53	FLOYD	140	KNOTT	71	MERCER	80	SPENCER	47
BREATHITT	49	FRANKLIN	157	KNOX	137	METCALFE	38	TAYLOR	84
BRECKINRIDGE	70	FULTON	17	LARUE	70	MONROE	68	TODD	56
BULLITT	263	GALLATIN	22	LAUREL	291	MONTGOMERY	121	TRIGG	32
BUTLER	39	GARRARD	82	LAWRENCE	81	MORGAN	54	TRIMBLE	40
CALDWELL	55	GRANT	109	LEE	16	MUHLENBERG	90	UNION	39
CALLOWAY	102	GRAVES	151	LESLIE	50	NELSON	165	WARREN	584
CAMPBELL	175	GRAYSON	138	LETCHER	103	NICHOLAS	20	WASHINGTON	44
CARLISLE	14	GREEN	75	LEWIS	76	ОНЮ	101	WAYNE	79
CARROLL	37	GREENUP	129	LINCOLN	106	OLDHAM	133	WEBSTER	44
CARTER	127	HANCOCK	18	LIVINGSTON	28	OWEN	44	WHITLEY	209
CASEY	62	HARDIN	392	LOGAN	99	OWSLEY	25	WOLFE	18
CHRISTIAN	202	HARLAN	140	LYON	30	PENDLETON	50	WOODFORD	64

### CMS MONTHLY REPORT DATA

Additional metrics are included in the monthly report to CMS. The following table highlights key information regarding the renewals due during the September Reporting Period. The full report can be accessed at <a href="https://medicaidunwinding.ky.gov">https://medicaidunwinding.ky.gov</a>.

#### Approvals Breakdown

- <u>67,463</u> were renewed on an *ex parte* basis
- 12,954 were approved through completing a pre-populated form

## Terminations Breakdown

- <u>15,586</u> were determined ineligible for Medicaid
- <u>882</u> were terminated for procedural reasons (i.e. failure to respond)

#### Pending Cases Breakdown

- <u>53,208</u> were extended due to flexibility to conduct additional outreach to prevent procedural termination for failure to respond
- 892 were pending document processing