

# KENTUCKY MEDICAID UNWINDING DEMOGRAPHIC REPORT

OCTOBER 2023

#### **INTRODUCTION**

During the COVID-19 Public Health Emergency (PHE) the Kentucky Department for Medicaid Services (DMS) made sure that all Medicaid beneficiaries kept their coverage and paused all annual renewals. But DMS has resumed annual renewals for Medicaid members. All Medicaid and KCHIP members are undergoing a renewal of their eligibility for coverage since Kentucky resumed annual renewals starting in April 2023 for Medicaid members with a renewal date of May 31, 2023. These renewals will be spread out over 12 months. Those who are determined to be eligible will continue to receive Medicaid coverage. Those who are determined to be ineligible for coverage will be removed from Medicaid and connected to alternative coverage options in the state.

This report dives deeper into the demographic breakdowns of Kentucky Medicaid renewals, pending, and terminated in October 2023.

#### **SNAPSHOT**

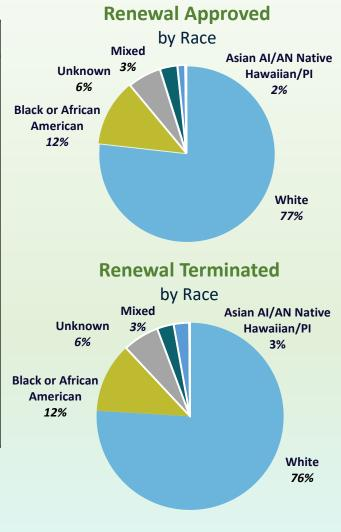
A total of 89,854 individuals who had their renewal due on October 31 were determined eligible for renewed coverage. 12,544 individuals have been determined ineligible based on eligibility requirements and have been terminated. For individuals who were procedurally terminated on October 31 renewal due date and have supplied requested information for eligibility determination, 1,672 renewals have been reinstated as of the finalization of this report.

Note: DMS is unable to track enrollment in coverage outside the state of Kentucky. For example, a significant number of individuals are estimated to have gained health coverage through an employer, meaning that individuals who do not come back to renew should not be assumed to be uninsured.

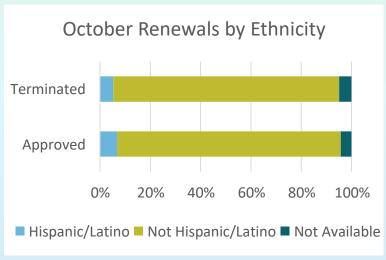
# RACE AND ETHNICITY DATA

Renewals for October 2023 are categorized by race and ethnicity below.

October 2023 Kentucky Renewals						
Race	Race Approved Te					
White	68,977	9,577				
Black or African American	10,968	1,524				
Unknown	5,558	793				
Mixed	2,875	363				
Asian	1,287	336				
American Indian or Alaskan Native	90	13				
Native Hawaiian or Other Pacific Islander	99	7				
Total	89,854	12,613				



October 2023 Kentucky Renewals								
Ethnicity	Approved	Terminated						
Hispanic/ Latino	6,090	662						
Not Hispanic/ Latino	79,912	11,331						
Unknown	3,852	620						
Total	89,854	12,613						

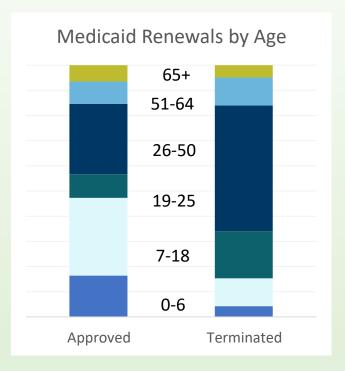


## **AGE DATA**

Renewals for October 2023 are categorized by age below.

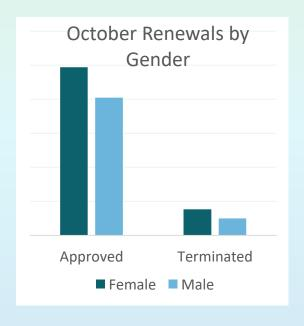
October 2023 Kentucky Renewals							
Age Group	Approved	Terminated					
0-6	14,734	537					
7-18	27,766	1,394					
19-25	8,401	2,369					
26-50	25,203	6,291					
51-64	7,895	1,402					
65+*	5,855	620					
Total	89,854	12,613					

Note – Continuous coverage for children is currently being implemented across the state. Children whose coverage was terminated at the date of this report are being reinstated unless their termination was based on specific reasons including age requirement, client requested termination, death or out of state residency.



# **GENDER DATA**

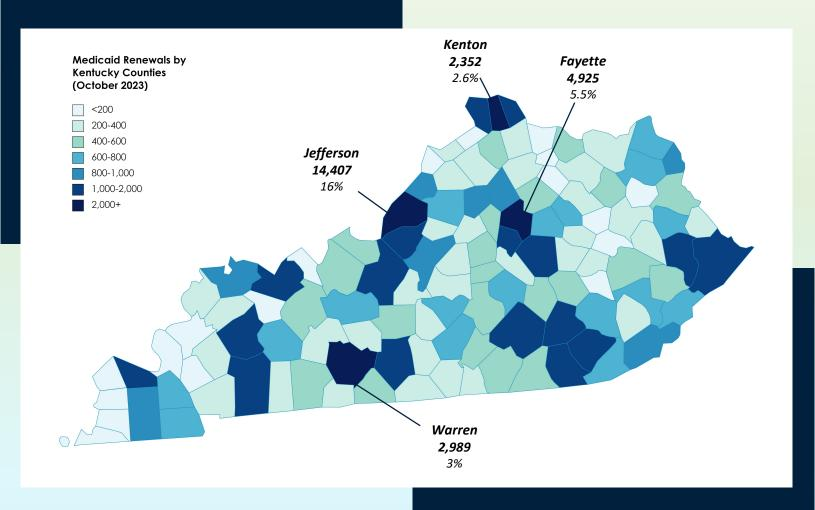
Renewals for October 2023 are categorized by gender below.



October 2023 Kentucky Renewals							
Gender Approved Terminat							
Female	49,392	7,641					
Male	40,462	4,972					
Total	89,854	12,613					

This map represents the number of Medicaid renewals approved in each Kentucky county in October 2023.

## October Medicaid Approvals

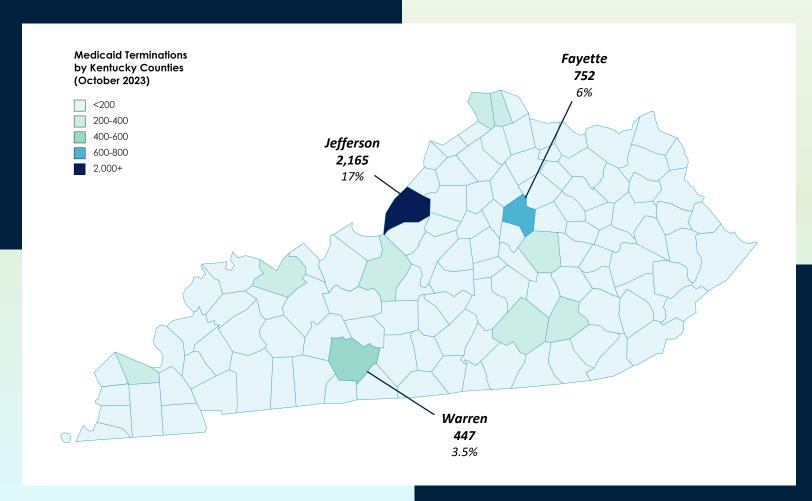


This table represents the number of Medicaid renewal approvals in each Kentucky county in October 2023.

October 2023 Kentucky Renewals									
County	Approved	County	Approved	County	Approved	County	Approved	County	Approved
ADAIR	605	CLARK	733	HARRISON	363	MADISON	1644	PERRY	781
ALLEN	506	CLAY	646	HART	525	MAGOFFIN	318	PIKE	1438
ANDERSON	367	CLINTON	300	HENDERSON	854	MARION	366	POWELL	369
BALLARD	142	CRITTENDEN	134	HENRY	300	MARSHALL	634	PULASKI	1562
BARREN	1139	CUMBERLAND	203	HICKMAN	100	MARTIN	273	ROBERTSON	48
ВАТН	323	DAVIESS	1882	HOPKINS	1026	MASON	447	ROCKCASTLE	481
BELL	769	EDMONSON	248	JACKSON	408	MCCRACKEN	1110	ROWAN	593
BOONE	1581	ELLIOTT	143	JEFFERSON	14407	MCCREARY	561	RUSSELL	454
BOURBON	438	ESTILL	370	JESSAMINE	1082	MCLEAN	178	SCOTT	803
BOYD	993	FAYETTE	4925	JOHNSON	651	MEADE	551	SHELBY	747
BOYLE	497	FLEMING	365	KENTON	2352	MENIFEE	177	SIMPSON	339
BRACKEN	130	FLOYD	1025	KNOTT	407	MERCER	468	SPENCER	271
BREATHITT	401	FRANKLIN	893	KNOX	1112	METCALFE	337	TAYLOR	679
BRECKINRIDGE	437	FULTON	154	LARUE	296	MONROE	300	TODD	281
BULLITT	1245	GALLATIN	133	LAUREL	1648	MONTGOMERY	627	TRIGG	287
BUTLER	335	GARRARD	363	LAWRENCE	425	MORGAN	279	TRIMBLE	141
CALDWELL	302	GRANT	527	LEE	243	MUHLENBERG	784	UNION	258
CALLOWAY	622	GRAVES	848	LESLIE	327	NELSON	837	WARREN	2989
CAMPBELL	1114	GRAYSON	711	LETCHER	600	NICHOLAS	166	WASHINGTON	313
CARLISLE	92	GREEN	273	LEWIS	370	ОНЮ	593	WAYNE	597
CARROLL	265	GREENUP	715	LINCOLN	649	OLDHAM	953	WEBSTER	235
CARTER	695	HANCOCK	172	LIVINGSTON	169	OWEN	258	WHITLEY	1113
CASEY	432	HARDIN	1751	LOGAN	473	OWSLEY	149	WOLFE	190
CHRISTIAN	1235	HARLAN	913	LYON	128	PENDLETON	323	WOODFORD	403

This map represents the number of Medicaid renewals terminated in each Kentucky county in October 2023.

#### October Medicaid Terminations



This table represents the number of Medicaid renewal terminations in each Kentucky county in October 2023.

October 2023 Kentucky Renewal Terminations									
County	Terminated	County	Terminated	County	Terminated	County	Terminated	County	Terminated
ADAIR	59	CLARK	113	HARRISON	55	MADISON	286	PERRY	109
ALLEN	74	CLAY	57	HART	68	MAGOFFIN	41	PIKE	157
ANDERSON	59	CLINTON	23	HENDERSON	104	MARION	63	POWELL	31
BALLARD	16	CRITTENDEN	11	HENRY	39	MARSHALL	105	PULASKI	225
BARREN	143	CUMBERLAND	24	HICKMAN	14	MARTIN	42	ROBERTSON	9
ВАТН	59	DAVIESS	293	HOPKINS	123	MASON	48	ROCKCASTLE	62
BELL	86	EDMONSON	27	JACKSON	45	MCCRACKEN	204	ROWAN	63
BOONE	303	ELLIOTT	16	JEFFERSON	2165	MCCREARY	46	RUSSELL	75
BOURBON	47	ESTILL	31	JESSAMINE	145	MCLEAN	18	SCOTT	124
BOYD	128	FAYETTE	752	JOHNSON	103	MEADE	93	SHELBY	128
BOYLE	78	FLEMING	48	KENTON	332	MENIFEE	20	SIMPSON	53
BRACKEN	19	FLOYD	138	KNOTT	39	MERCER	74	SPENCER	43
BREATHITT	35	FRANKLIN	160	киох	105	METCALFE	24	TAYLOR	69
BRECKINRIDGE	60	FULTON	12	LARUE	54	MONROE	33	TODD	40
BULLITT	176	GALLATIN	14	LAUREL	233	MONTGOMERY	99	TRIGG	43
BUTLER	54	GARRARD	48	LAWRENCE	89	MORGAN	46	TRIMBLE	28
CALDWELL	54	GRANT	71	LEE	25	MUHLENBERG	145	UNION	30
CALLOWAY	95	GRAVES	126	LESLIE	45	NELSON	107	WARREN	447
CAMPBELL	130	GRAYSON	87	LETCHER	76	NICHOLAS	29	WASHINGTON	36
CARLISLE	32	GREEN	45	LEWIS	42	оню	83	WAYNE	88
CARROLL	32	GREENUP	107	LINCOLN	80	OLDHAM	99	WEBSTER	26
CARTER	51	HANCOCK	19	LIVINGSTON	16	OWEN	33	WHITLEY	123
CASEY	52	HARDIN	345	LOGAN	47	OWSLEY	10	WOLFE	20
CHRISTIAN	125	HARLAN	85	LYON	14	PENDLETON	47	WOODFORD	57

# CMS MONTHLY REPORT DATA

Additional metrics are included in the monthly report to CMS. The following table highlights key information regarding the renewals due during the October Reporting Period. The full report can be accessed at <a href="https://medicaidunwinding.ky.gov">https://medicaidunwinding.ky.gov</a>.

## Approvals Breakdown

- <u>71,904</u> were renewed on an *ex parte* basis
- 17,950 were approved through completing a pre-populated form

## Terminations Breakdown

- 12,544 were determined ineligible for Medicaid
- <u>69</u> were terminated for procedural reasons (i.e. failure to respond)

## Pending Cases Breakdown

- <u>49,684</u> were extended due to flexibilities and strategies
- 2,852 cases are pending document processing